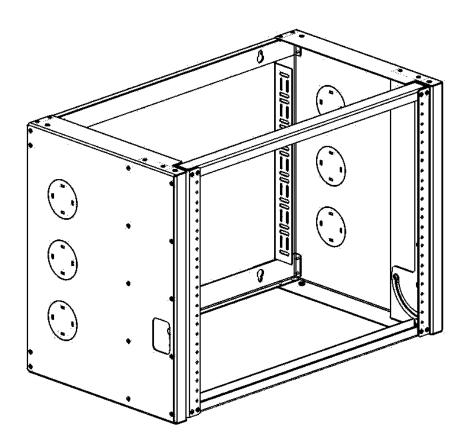


Installation / Assembly Instructions Pivot Frame Wall Mount Rack

Part Numbers:

4U - 1915-3-400-04

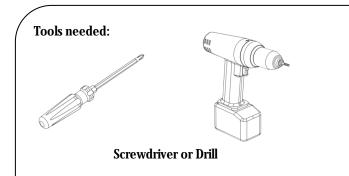
8U - 1915-3-400-08



Information Support Concepts 2384 Highway 287 N. Suite 208 Mansfield, TX 76063-9207

800-458-6255 U.S. Only Fax (817) 842-9099 Local (817) 842-9090

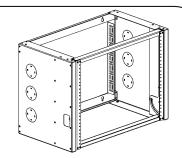
www.serverrackoptions.com



What's in the box?

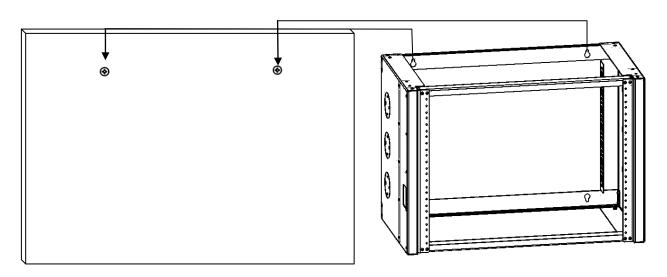
Qty 1—Pivot Frame Wall Mount Rack

Qty 12—10-32 Rack Screws

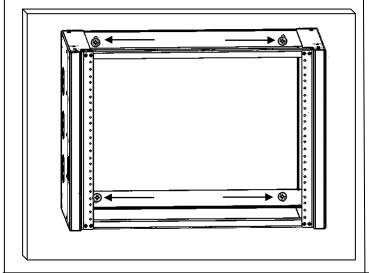


** You will need to supply your own mounting hardware

Step 1 - Mounting to the wall



Step 2 - Securing to the wall



How to release the pivot frame:

